Food Waste Shredder




Our Food Waste Shredder is designed to transform input materials into smaller particles. The slow-speed crusher shaft is a key feature that guarantees the machine's ability to handle foreign objects, including metal, within the input material. We offer a single-shaft configuration, allowing you to customize the motor size to your material processing needs and desired output capacity, ultimately helping you maintain cost-effective operations.

Features:

- Minimal downtime during operations
- Handles foreign objects effortlessly
- Easy maintenance procedures
- Swift parts replacement
- Optimized uptime and productivity

Capacity:

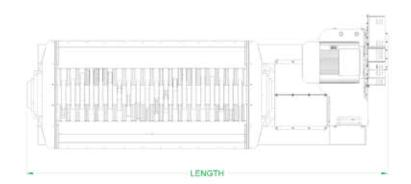
Up to 50.000 kg/hr




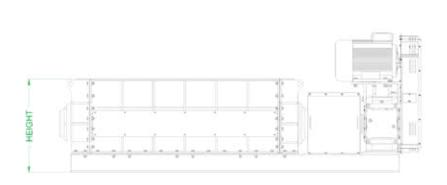
Inside Shredder



Food Waste Shredder







Food Waste Shredder 50↑

FWS	Capacity	Power	Weight	Length (A)	Width (B)	Height (C)
model	kg/hr	kW	kg	mm	mm	mm
FWS50	50.000	55	9000	4215	1570	1090

Please note that the data presented here is subject to change without notice due to ongoing product improvements. For the most up-to-date specifications, we recommend contacting Mavitec B.V. directly.



Galileistraat 32 - 1704 SE Heerhugowaard - The Netherlands Tel.: +31 (0)72 574 59 88 | E-mail: info@mavitec.com